

Recovery

Program Performance Report

July 2010



July 2010 Recovery – Program Performance Report

			Actual as of
Program	Metric	Program Target	July 31, 2010
7(a)	Recovery Loans Approved, (\$)1	\$14,400,000,000	\$16,204,254,835
	Jobs Supported*, Estimated ²	509,250	605,008
504	Recovery Loans Approved, (\$)¹	\$5,500,000,000	\$5,879,018,000
	Jobs Created/ Retained, Estimated ²	109,250	108,960
ARC	Loans Approved (\$)	\$335,000,000	\$263,313,052
	Jobs Created/ Retained, Estimated	55,500	59,885
Microloans ³	Loans Approved by Microlenders (\$)	\$32,300,000	\$7,713,427
	Jobs Created/Retained, Estimated ²	9,800	1,875
Surety Bonds	Bid Bonds Issued Over \$2M, \$	\$114,000,000	\$430,040,000
	Final Bonds Issued Over \$2M, \$	\$33,000,000	\$107,041,000
	Jobs Created/ Retained, Estimated 4	220	504

^{*} the name was changed to better reflect how businesses report jobs; this change does not affect comparability with prior numbers

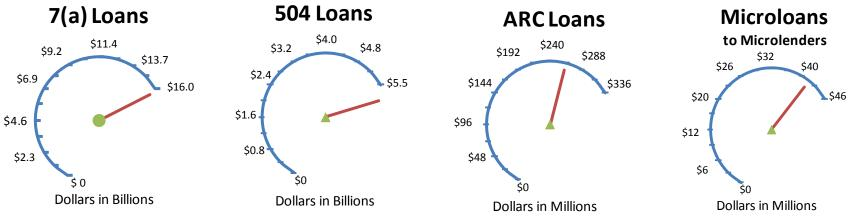
The Recovery Act period is from Feb. 17, 2009 to Sept. 30, 2010

Recovery loans include loans funded by the Recovery Act and subsequent extensions

Footnotes :

- 1 This is the total gross loan value approved. Typically, due to cancellations and loan size reductions, 15 – 20% of gross approval s are not disbursed. Funding associated with cancelled loans is made available to approve new loans.
- 2 Data is self-reported by the borrower and appears in the SBA loan application form.
- 3 Microlenders have two years from date of their loan approval to make loans to Microborrowers.
- 4 Data is calculated using historical ratios. The surety bond application form is being revised to collect this information from the applicant.

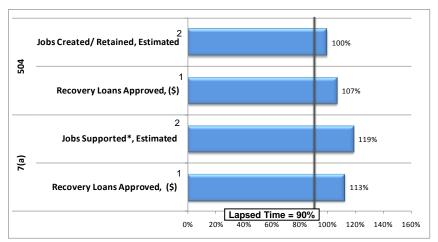
Program-to-Date Recovery Loans Approved out of Total Recovery Loan Approvals Available*

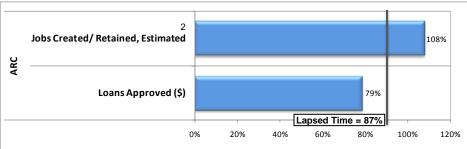


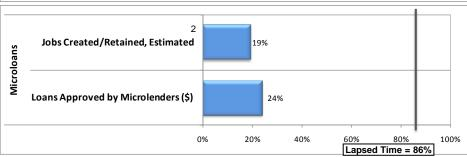


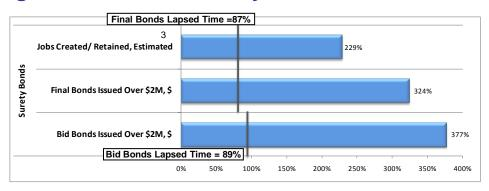
July 2010 Recovery – Program Performance Report

Percent* of Recovery Program Targets Achieved as of July 31, 2010









- * The government-wide Recovery Act period is from February 17, 2009 to September 30, 2010. However, certain programs were not available until a later date. Thus, the lapsed time refers to the period between the program start date and the end of the Recovery Act period. The program start dates are:
 - 7(a) & 504: February 17th, 2009
 - Surety Bid Bonds: March 27th, 2009
 - Surety Final Bonds: June 27th, 2009
 - •Companies use bid bonds when they bid on contracts and use final bonds for contracts awarded. As a result, issuance of Final bonds lag Bid bonds.
 - ARC: June 15th, 2009
 - Microloans: July 31st, 2009

Footnotes:

- 1 This is the total gross loan value approved. Typically, due to cancellations and loan size reductions, 15 20% of gross approval value does not get disbursed.
- 2 Data is self-reported by the borrower and appears in the SBA loan application form.
- 3 Data is calculated using historical ratios. The surety bond application form is being revised to collect this information from the applicant.